

SAMPLE

MORTGAGE LENDING IN POLAND - 2008



by Marcin Mazurek, Intelace Research March 2008

Version: 2008.03

REPORT ORDER FORM



We order following report:

RETAIL MORTGAGE LENDING MARKET IN POLAND 2008

Report features and delivery options:

Publication date: March 2008

Number of pages: 32 Language: English

Delivery: pdf file delivered by email

Price:

- 400 EUR + VAT tax* (if applicable)

Customer details: (Will be used for issuing of invoice)

Full company name	
Name of the authorized person	
Address /street/	
City & Zip/Postal Area Code	
Country	
Phone/Fax	
Email address /for delivery/	
EU – VAT ID* /tax identification/	

Our contact details:

Intelace Research Stryjenskich 13c 02-791 Warszawa, POLAND

Tel. +48502512178, Fax. +48224086620

email: info@intelace.com website: www.intelace.com

EU VAT ID: PL-1230807095 Local company registry (REGON) ID: 140235909

Bank: BRE Bank, Mickiewicza 10, 90-050 Lodz. Poland

Account: IBAN:

PL 94 11402004 0000310239534011 BIC/SWIFT: BREXPLPWMUL

Place and Date

Signature of authorized person confirming the order

^{*} In most cases VAT tax is charged to our customers from Poland only. Customers from the EU area need to provide us with their valid EU VAT Id number. This is a mandatory condition for VAT exemption

Moligage Lending III Foland zoo

TABLE OF CONTENT

Executive summary

1. Residential real estate stock

- Slide 1: Residential real estate stock in Poland Overview (2002 Census)
- Slide 2: Housing stock by living space and by number of rooms(2002 Census)
- Slide 3: Housing stock by the year of construction and by the average number of inhabitants (2002 Census)
- Slide 4: New dwellings completed and the total number of real estate deals, 2005-2007
- Slide 5: Evolution of residential real estate prices in top cities, 2004-2007

2. Retail lending and mortgage market

- Slide 6: Mortgage lending penetration benchmarks International comparison, 2006
- Slide 7: Lending to households by client sub-segments (individuals, entrepreneurs, farmers), 2000-2007
- Slide 8: Lending to households by type of loan, 2000-2007
- Slide 9: Housing loans to households (mortgage), split by currency, 2000-2007
- Slide 10: Number of new housing loans, average loan size, value of new loans 2005-2007
- Slide 11: Non performing loans evolution, 2002-2007Q3
- Slide 12: Top players (Top 5 banks) on the housing loans market, 2007
- Slide 13: Role of financial intermediaries in housing loans distribution, 20
- Slide 14: Key financial intermediaries, 2007

3. Regulatory issues, interest rates and banks offers

- Slide 15: Regulatory issues: Limitations of FX-denominated loans Rekomendacja S"
- Slide 16: CHF & PLN Inter-bank interest rates, 2005-2007
- Slide 17: CHF/PLN exchange rate, 2000-2007
- Slide 18: Mortgage loans in PLN margin and commission for 15 banks mystery shopping results, February 2008
- Slide 19: Mortgage loans denominated in CHF margin and commission for top 12 banks mystery shopping results, February 2008
- Slide 20: Lending margins evolution (market averages in 2007)

4. Forecast

Slide 21: Housing loans value forecast, 2008-2009

Methodological note

EXECUTIVE SUMMARY – RETAIL MORTGAGE IN POLAND - 2008

- **Deficit of residential real estate.** A severe deficit of residential real estate is nowadays one of key social problems in Poland. Around 38 million inhabitants or 14 million households live in ~12 million populated dwellings, meaning a deficit of ~1.5 2 million dwellings. The situation looks even worse, when taking into consideration, that existing infrastructure is on average old, partially devastated and in many cases lacking basic amenities: running water or canalization. In 2007 the supply of new dwellings slightly increased (134,000 completions), but it is still far from satisfying the gap
- **Demand for mortgage lending.** In 2007 the demand for mortgage lending kept growing quickly. Private individuals took ~ PLN 54 bn in new mortgage loans, driving the total value of outstanding mortgage of households to PLN 117 bn (EUR ~32 bn). Sales of new loans were driven both: by increasing ticket size (+25% :CAGR 07/05) and increasing number of clients (+24% :CAGR 07/05)
- Supply of mortgage lending. The mortgage lending market is competitive, since almost all retail banks and increasing number of intermediaries are nowadays fighting for mortgage clients. Despite several seasonal promotions and special deals of ered to new customers, the average lending margins remain relatively stable on a solid level of: 1.2 1.1%. At the same time the quality of loans is still very good with NPLs below 2% of total lending portfolio
- Future opportunities. Increasing wealth of individuals (wages growth >10% yoy) and deficit of residential real estate are very likely to drive the demand for new mortgage lending in the future. The recent stabilization of real estate prices in top cities will make it difficult for banks to repeat the extreme growth rates of new mortgage recorded in 2007 and 2006. Moreover a regional shift in new lending demand structure towards smaller locations will require banks to adjust their distribution networks accordingly. Intelace Research expect that mortgage lending portfolios of banks will keep growing at ~18 p.a. within next two years, rising to PLN 164 bn in nominal terms in 2009

TABLE OF CONTENT

- Residential real estate stock
- Retail lending and motgage market
- Regulatory issues and banks offers
- Forecast

INDIGAGE FEITUING III FOIAITA 2008

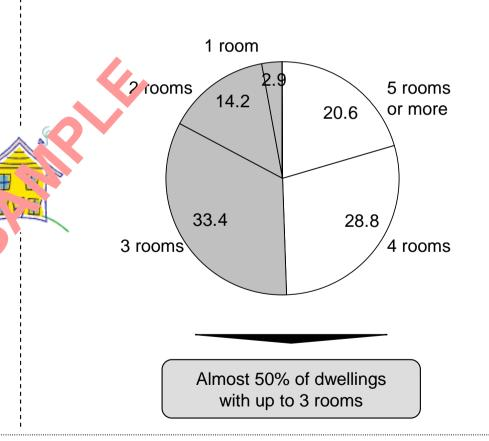
Inhabited dwellings structure, as of 2002

in percent, 100% =11.6 million

By floor space

below 30 sq m 30-39 5.0 80 sq m sq m 13.4 and more 26.9 18.9 40-49 sq m 20.0 15.7 60-79 sq m 50-59 sq m Most dwelling with floor space below 60 sq. m

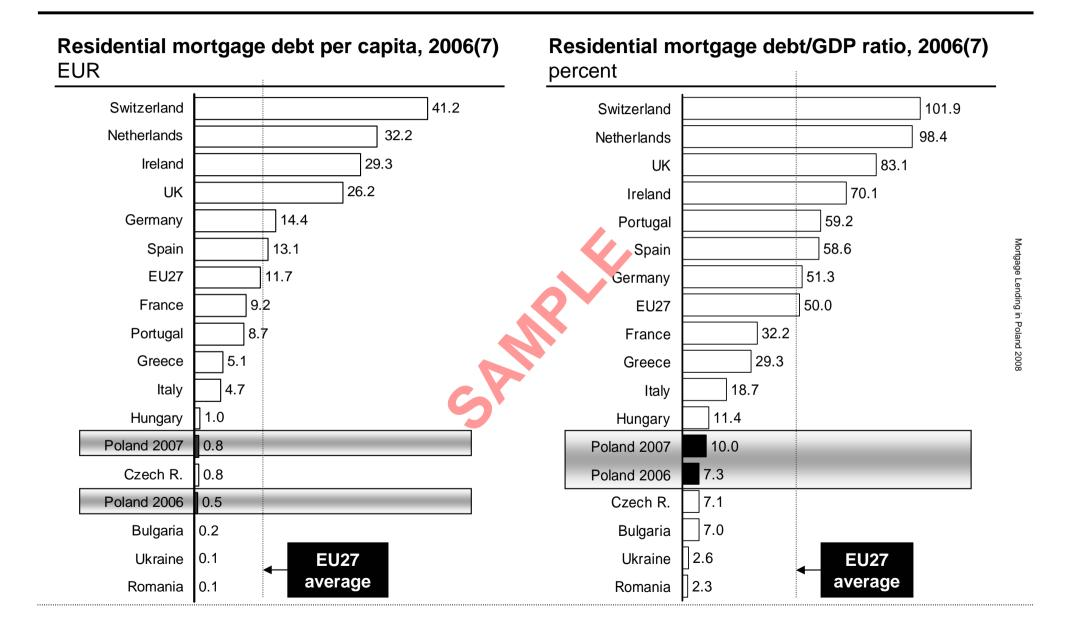
By the average number of rooms



6

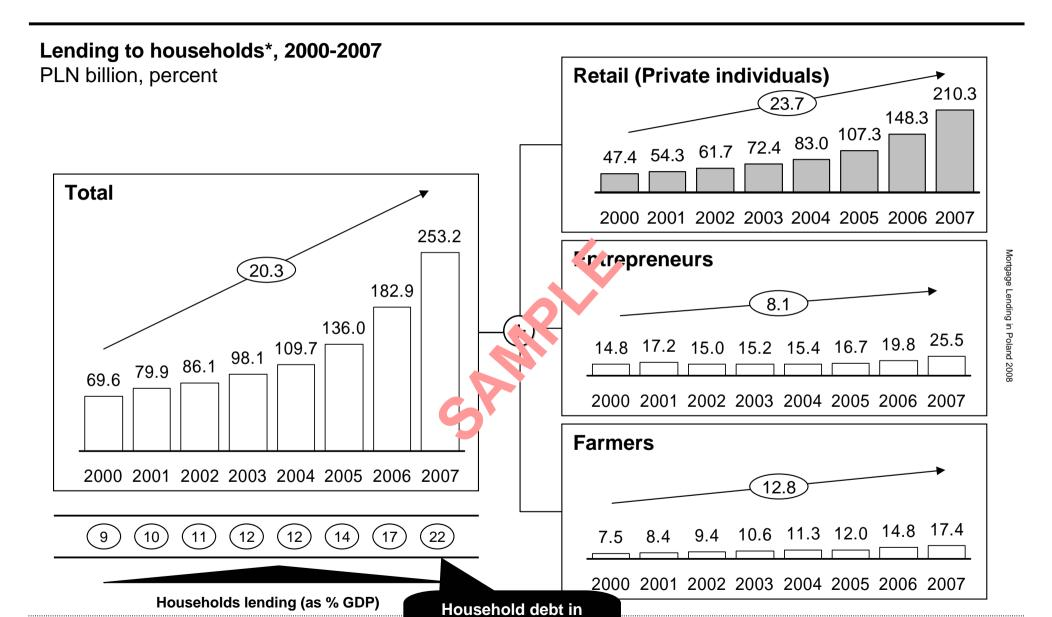
Mortgage Lending in Poland 2008

IF COMPARED TO OTHER COUNTRIES, POLISH MORTGAGE PENETRATION BENCHMARKS ARE STILL RELATIVELY LOW



HOUSEHOLDS LENDING ACCELERATED IN 2007





^{*} Including individual entrepreneurs and farmers

8

relation to GDP jumped

to 22% in 2007

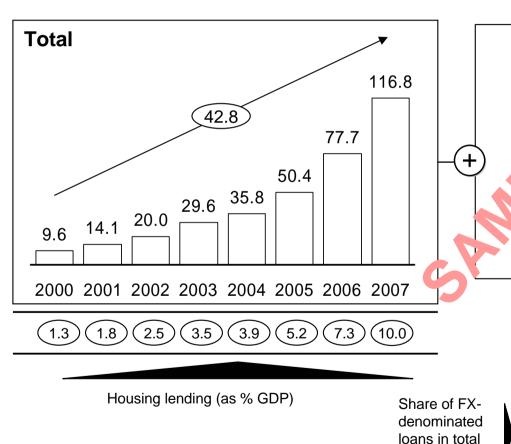
^{**} Compound Annual Growth Rate Source: NBP, Intelace Research

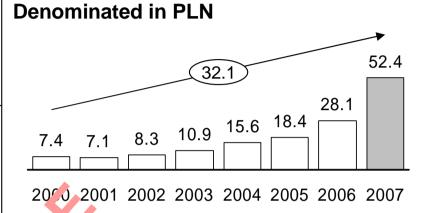
MORTGAGE LOANS DENOMINATED IN LOCAL CURRENCY GAINED ON POPULARITY IN 2007

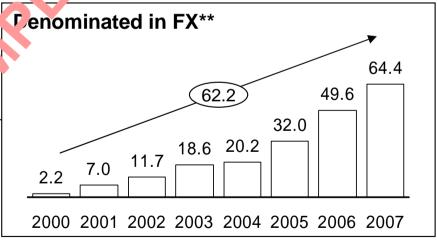




PLN billion









* Compound Annual Growth Rate

** Mostly loans denominated in CHF Source: NBP, Intelace Research, GUS FX denominated loans were increasingly popular through mid-2006, but since then loans in local currency grow most rapidly

lending (%)

"REKOMENDACJA S" – A REGULATORY CHANGE TO LIMIT THE FX-DENOMINATED MORTGAGE LENDING HAD ONLY A LIMITED EFFECT

Background:

As a result of the joint initiative of the Polish Banks Association (ZBP) and the Banking Supervision Commission (KNB), a new regulation concerning FX-denominated retail mortgage lending "Rekomendacja S" has been adopted and implemented as of July 1, 2006

The new regulation was intended to prevent possible risks resulting from:

- abrupt currency depreciation (PLN vs. FX)
- increase of FX interest rates (CHF,EUR)

Key changes:

- Calculation of client's ability to repay a FXdenominated loan is more rigorous and takes into consideration cumulative effects of possible unfavorable interest and exchange rate evolution
- Loans in the local currency are to be offered by banks as the first choice and preferred option
- Extensive simulations with various scenarios need to be presented by the bank and accepted by the client prior to signing a loan contract

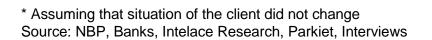
Komisja Nadzoru Bankowego

Rekomendacja S

dotycząca dobrych praktyk w zakresie ekspozycji kredytowych zabezpieczonych hipotecznie

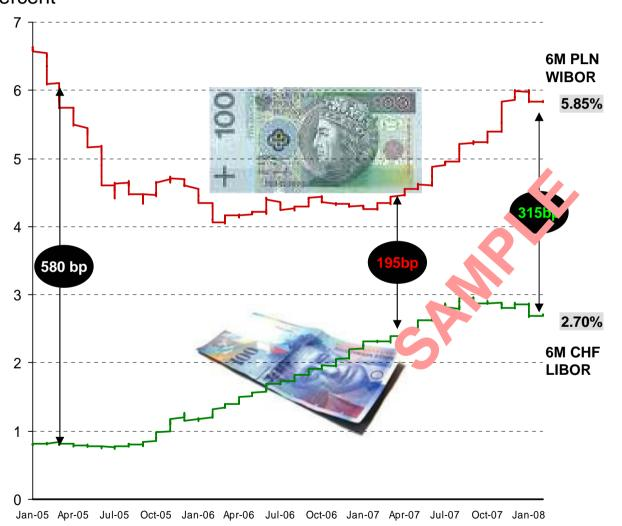
First observation of the market after July 1, 2006:

- Most banks have reduced maximum FXuenominated loans amount offered* by more than 20%
- Some banks have eased their general lending criteria and managed to offset in full the new regulation
- Many banks still do not offer local currency loans as the first choice
- The new regulation is often perceived as overdone and adopted against client's interest
- The share of FX-denominated loans has indeed dropped in early 2007 but today it is growing again since the interest rate difference makes CHF-denominated loans attractive again



THE CHF/PLN INTEREST RATE SPREAD IS GROWING AGAIN, SUPPORTING THE POSSIBLE COME BACK OF SWISS CURRENCY

Interbank interest rates, 2005 – Feb. 2008 percent



- The difference between PLN and CHF inter-bank rates has been falling until mid-2007 (min=195 bp.) resulting in increased demand for loans in local currency
- Today the difference is widening again, making FX denominated loans more and more attractive again
- The PLN/FX interest disparity will possibly grow further due to restrictive policy of NBP and softening policy of ECB an SNB

Mortgage Lending in Poland 2008

Source: NBP, Intelace Research Intelace Research

About this report

This report has been prepared using publicly available sources including: financial reports, press publications, industry magazines, directories, financial databases and expert opinions.

Views presented in this report reflect solely independent and unbiased opinion of Intelace Research and the author.

All due care has been taken in the production of this report, however Intelace Research does not accept any responsibility or liability for any omissions or inaccuracies of the information contained in this publication.

This report is copyrighted. Any distribution, storage, replication and usage is restricted. In case of any doubt please contact us at: info@Intelace.com

or

marcin_mazurek@intelace.com

About Intelace Research

Intelace Research is an independent and privately owned research firm based in the heart of Eastern Europe in Warsaw / Poland.

Our company is specializing in value-added research services and tailored business intelligence solutions.

Through our customized research services we help our clients to better understand their consumers, competitors and overall market dynamics.

The lead researcher and founder of Intelace Research is Marcin Mazurek.

Our contact details: Intelace Research Stryjenskich 13c, 02-791 Warszawa, Poland

Tel. +48 50 251 21 78, Fax. +48 22 408 66 20

mail: <u>info@Intelace.com</u> url: <u>www.Intelace.com</u>



NOTES ON METHODOLOGY

FX rates:

- As a general rule all "end of year" balances like: assets, deposits, loans and similar volumes have been converted from the local currency into Euro using <u>end of year</u> exchange rate
- All results achieved during a period of time like: profits, revenues, new sales etc. have been converted
 from the local currency into Euro using <u>average</u> exchange rate
- Exchange rates used in the report:

EUR / PLN	2000	2001	2002	2003	2004	2005	2006	2007
End of year	3.90	3.53	4.03	4.72	4.09	3.86	3.86	3.63
Average	4.02	3.68	3.85	4.40	4.53	4.03	3.79	3.91


Estimates and Forecasts:

- In some cases, recent or verified data was not available. Therefore, necessary short-term estimations have been done to fill the gaps. Estimates are always indicated with the letter "E"
- When preparing forecasts/estimates we have built models using latest observed trends, available forecasts of main economic indicators, seasonal changes observed in the past and other specific factors considered important

Multiple sources:

 In some cases multiple sources of similar data exist. In this situation we always try to select the most appropriate one /in our view/. The source is indicated in the footer area of each slide. Nevertheless in specific cases, before interpreting the data it is recommended to get understanding of the methodology

OUR RECENT PUBLICATIONS



Available

- January 2007 Banking market in Romania `07
- February 2007 Mortgage market in Poland `07
- April 2007 Banking market in Serbia `07
- May 2007 Banking market in the Baltics'07
- October 2007 Banking market in Poland '07, Update H1
- October 2007 Cooperative banking sector in Poland`07
- January 2008 Banking Market in Bulgaria `08

To be published soon

- March 2008 Banking market in the Baltics'08
- April 2008 Banking market in Poland '08

