

# ESTONIA, LATVIA, LITHUANIA - BANKING MARKET IN THE BALTICS 2008 - CEE BANKING BRIEF







by Marcin Mazurek, Intelace Research March 2008



Version: 2008/03

# REPORT ORDER FORM



We order following report:

# Banking Market in the Baltics 2008 – CEE Banking brief

Report features and delivery o	Price:	
Publication date: March 2008 Number of pages: 44 Language: English Delivery: Acrobat /pdf/ file delivered by 6	• 990 EUR (+VAT tax* if applicable) discount (tick if available) □ -10%	
Customer details: (Will be used t	or issuing of invoice)	Our contact details:
	only. However, customers from the EU area need to provide us with their valid EU V	
Please tick here if you do not wish you	company name or corporate logo to be listed among clients	of Intelace Research on Intelace.com website
Place and Date:	Signature of authorized person confirming the or	rder:

# **TABLE OF CONTENT (1/2)**

#### 1. Macroeconomic overview

- Slide 1: Executive summary
- Slide 2: Baltic countries population, area and GDP contribution, 2007
- Slide 3: Gross domestic product evolution, 2000-2007; GDP per capita 2007
- Slide 4: Inflation, C/A balance, 2000-2007
- Slide 5: Wages & salaries, 2000-2007; unemployment rates 2007
- Slide 6: Yield curves, 2007
- Slide 7: CEE banking markets: size vs. growth matrix, 2005-2007
- Slide 8: CEE banking penetration benchmarks International comparison, 2007
- Slide 9: Banking assets evolution by country, 2000-2007, per effation benchmarks 2007
- Slide 10: Top 5 banking groups in Baltic countries, combined market share, 2007
- Slide 11: Retail deposits & loans by country comparison, per capita benchmarks, 2007

#### 2. Estonia

- Slide 12: Top 10 banks by assets; market share; whership structure, 2007
- Slide 13: Banking market concentration being narks; Herfindahl-Hirschman Index
- Slide 14: Customer deposits by origin evolution, 2003-2007
- Slide 15: Customer loans by origin evolution, 2003-2007
- Slide 16: Payment infrastructure POS, ATM penetration and evolution, 2000-2007
- Slide 17: Payment cards evolution, penetration, 2000-2007

# **TABLE OF CONTENT (2/2)**

# 3. Latvia

- Slide 18: Top 10 banks by assets; market share; ownership structure, 2007
- Slide 19: Banking market concentration benchmarks; Herfindahl-Hirschman Index
- Slide 20: Customer deposits by origin evolution, 2003-2007
- Slide 21: Customer loans by origin evolution, 2003-2007
- Slide 22: Payment infrastructure POS, ATM penetration and evolution, 2000-2007
- Slide 23: Payment cards evolution, penetration, 2000-2007

## 4. Lithuania

- Slide 24: Top 10 banks by assets; market share; ownership structure, 2007
- Slide 25: Banking market concentration benchmarks: Herfindahl-Hirschman Index
- Slide 26: Customer deposits by origin evolution, 2003-2007
- Slide 27: Customer loans by origin evolution, 2003 2007
- Slide 28: Payment infrastructure POS, ATM penetration and evolution, 2000-2007
- Slide 29: Payment cards evolution, penetration, 2000-2007

## 5. Mid-term forecasts

- Slide 30: Estonia Bank assets & asset/GDP penetration, forecast 2008-2009
- Slide 31: Latvia Bank assets & asset/GDP penetration, forecast 2008-2009
- Slide 32: Lithuania Bank assets & asset/GDP penetration, forecast 2008-2009

# 6. Methodological note

# **EXECUTIVE SUMMARY – BANKING MARKET IN THE BALTICS, 2008**

- **Macroeconomic situation.** The year 2007 was another successful period for all Baltic economies. Falling unemployment, advancing GDP and increasing wealth of individuals made the Baltics the most dynamically developing region in the whole Europe. Unfortunately first warning signs have been also visible in 2007 Accelerating inflation, falling growth rate of GDP, huge C/A imbalances and interest rates on record highs, all factors threatening further economic growth
- Banking markets. Baltic banking markets were flourishing in 2007. Explosive expansion of lending, including mortgage and very quick deposits growth contributed to jump in total banking assets by ~35% on average, placing Latvia, Lithuania and Extonia among the top 5 most rapidly growing banking markets in Central and Eastern Europe. En our aged by growing volumes in 2007 Baltic banks kept investing in infrastructure and significantly expanding branch, ATM and POS networks.
- **Competition.** Baltic banking markets are highly concentrated if compared to other CEE markets. Top 5 international groups present in all 3 countries still control almost 75% of combined banking assets. On the other side lack of major admitting tive entry barriers makes Baltic markets still an interesting opportunity for new entrants including both M&A and "greenfield" approach.
- **Perspectives**. The recent macroeconomic tensions, overheated real estate markets and worsening worldwide economic climate are likely to reduce temporarily the rate of growth in all Baltic countries. Especially Latvia and Estonia may be affected by lower growth rates and possible currency devaluation. Nevertheless the Baltic economies are relatively flexible and healthy, so after a temporary problems, they are likely to quickly resume growth. Intelace Research expect that banking assets in Baltic countries will further increase by 23% on average p.a. through 2009.

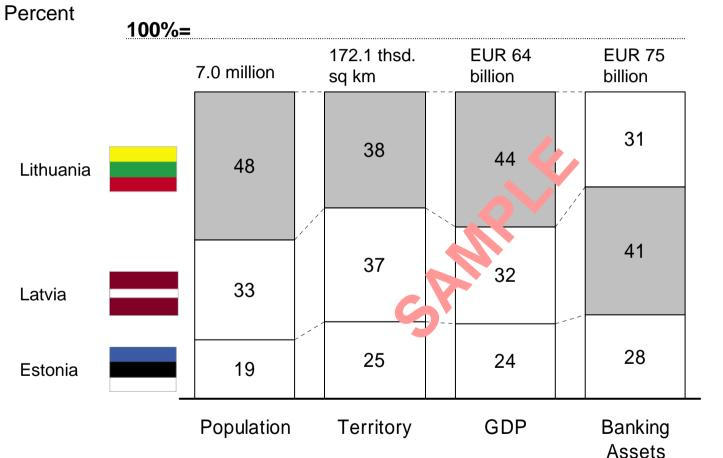
# **TABLE OF CONTENT**

- General overview
- Estonia
- Latvia
- Lithuania
- Mid-term forecast
- Notes on Methodology

# ESTONIA, LATVIA, L'ITHUANIA - BANKING MARKET IN THE BALTICS 2008 - CEE BANKING BRIEF

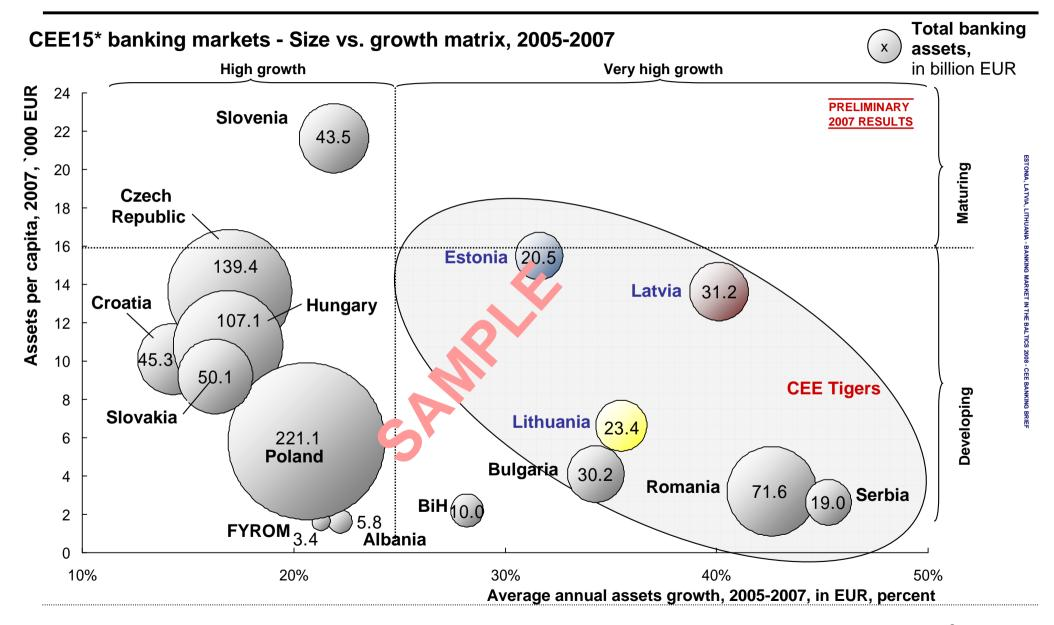
# 7 MILLION INHABITANTS AND QUICKLY GROWING GDP, MAKE BALTIC COUNTRIES AN ATTRACTIVE BANKING MARKET

# **Baltic countries combined statistics, 2007**



- Lithuania is the largest country in the group with almost 50% share in population, 44% share in GDP, but only 31% share in assets
- Estonia is the smallest Baltic country but it has relatively the highest GDP contribution per capita
- Latvia has the largest banking market in terms of total assets

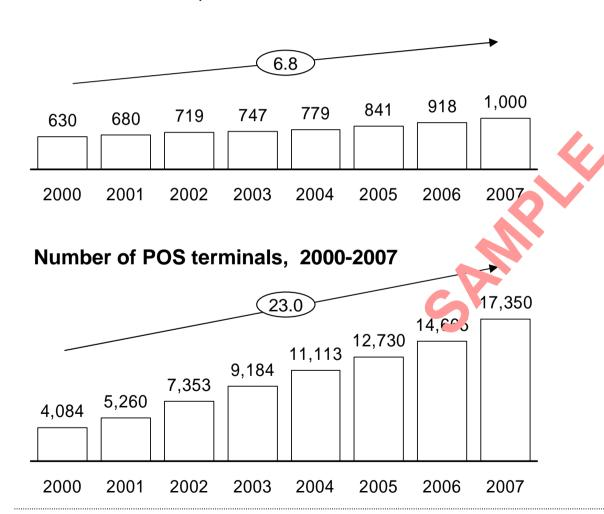
# ESTONIA, LATVIA AND LITHUANIA ARE STILL AMONG MOST DYNAMIC BANKING MARKETS IN THE CEE15\* AREA



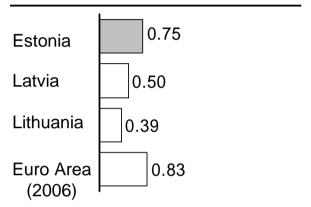
# ESTONIA HAS THE MOST DEVELOPED PAYMENT INFRASTRUCTURE

# **AMONG BALTIC COUNTRIES**

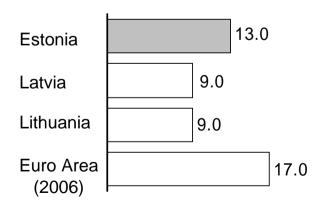
# Number of ATMs, 2000-2007





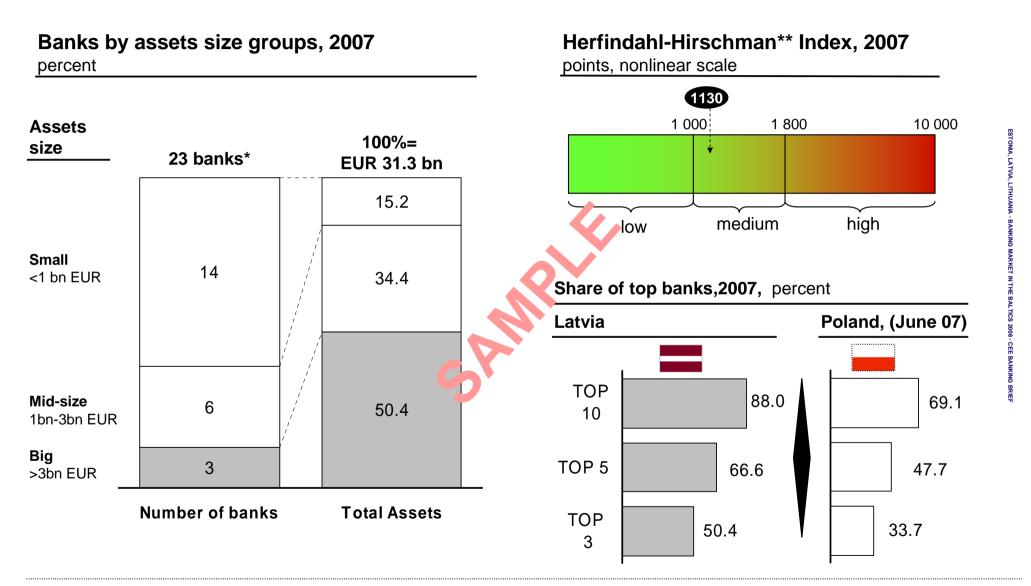


# POS per capita, 2007 Per 1 thousand inhabitants



Source: Central Bank, Intelace Research

# BANKING MARKET IN LATVIA IS MODERATELY CONCENTRATED

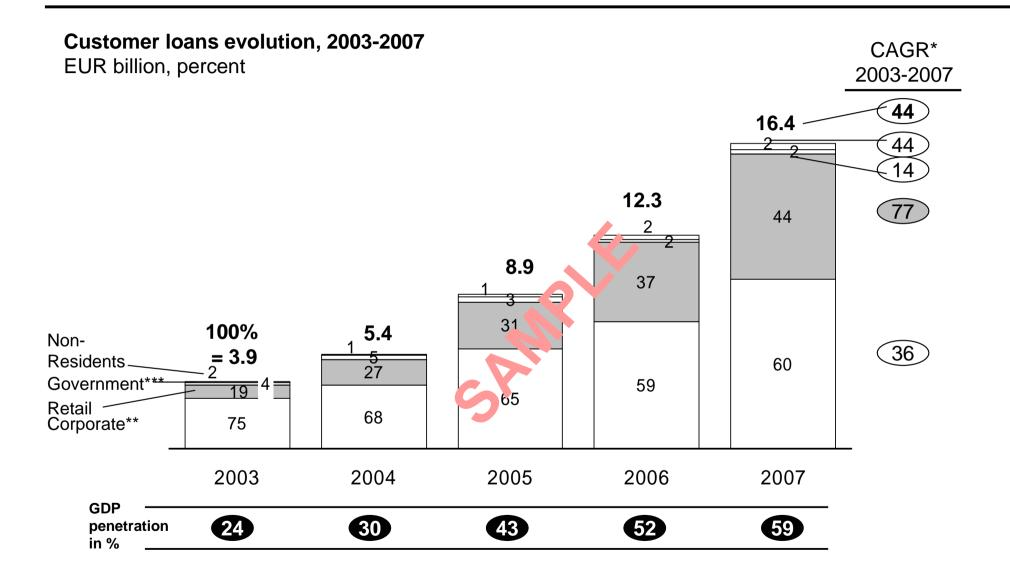


<sup>\*</sup> Local banks and foreign banks branches

Source: Central Bank, Intelace Research

<sup>\*\*</sup> Markets in which the HHI is between 1000 and 1800 points are considered to be moderately concentrated, and those in which the HHI is in excess of 1800 points are considered to be concentrated.

# SIMILARLY TO OTHER BALTIC MARKETS, RETAIL SEGMENT IS DRIVING THE LENDING GROWTH IN LITHUANIA



<sup>\*</sup> Compound Annual Growth Rate

<sup>\*\*</sup> Including non-monetary financial institutions and public enterprises

<sup>\*\*\*</sup> Including central and local government but excluding public enterprises Source: Central Bank, Intelace Research

# **NOTES ON METHODOLOGY**

## **FX** rates:

- As a general rule all balances like: assets, deposits, loans and similar volumes have been converted from the local currency into Euro using <u>end of year</u> exchange rate
- Exchange rates used in the report:

EUR / FX	2000	2001	2002	2003	2004	2005	2006	2007
EEK	15.7	15.7	15.7	15.7	15.7	15.7	15.7	15.7
LVL	0.58	0.56	0.61	0.67	0.70	0.70	0.70	0.70
LTL	3.77	3.54	3.45	3.45	3.45	3.45	3.45	3.45

### **Estimates and Forecasts:**

- In some cases, recent or verified data was not available. Therefore, necessary short-term estimations have been done to fill the gaps. Estimates are always indicated with the letter "E"
- When preparing forecasts/estimates we have built models using latest observed trends, available forecasts of main economic indicators, seasonal changes observed in the past and other specific factors considered important.

# **Multiple sources:**

 In some cases multiple sources of similar data exist. In this situation we always try to select the most appropriate one /in our view/. The source is indicated in the footer area of each slide. Nevertheless in specific cases, before interpreting the data it is recommended to get a good understanding on the methodology of data collection.

# **About this report**

This report has been prepared using publicly available sources including: financial reports, press publications, industry magazines, directories, financial databases and expert opinions.

Views presented in this report reflect solely independent and unbiased opinion of Intelace Research and the author.

All due care has been taken in the production of this report, however Intelace Research does not accept any responsibility or liability for any omissions or inaccuracies of the information contained in this publication.

This report is copyrighted. Any distribution, storage, replication and usage is restricted to Intelace Research clients only. In case of any doubt please contact us at: <a href="mailto:info@intelace.com">info@intelace.com</a>

# **About Intelace Research**

Intelace Research is an independent and privately owned research firm based in the heart of Eastern Europe in Warsaw / Poland.

Our company is specializing in value-added research services and tailored business intelligence solutions.

Through our customized research services we help our clients to better understand their consumers, competitors and overall market dynamics.

The lead researcher and founder of Intelace Research is Marcin Mazurek.

Our contact details:


Intelace Research - Marcin Mazurek Stryjenskich 13c/78, 02-791 Warszawa, Poland

Tel. +48 50 251 21 78, Fax. +48 22 408 66 20

mail: <u>info@intelace.com</u> , url: <u>www.intelace.com</u>



# **OUR RECENT PUBLICATIONS**



# **Available**

- January 2007 Banking market in Romania `07
- February 2007 Mortgage market in Poland `07
- April 2007 Banking market in Serbia `07
- May 2007 Banking market in the Baltics'07
- October 2007 Banking market in Poland '07, update H1
- October 2007 Cooperative banking sector in Poland`07
- January 2008 Banking Market in Bulgaria `08
- February 2008 Mortgage Market in Poland `08

# To be published soon

- March 2008 Banking market in Romania '08
- April 2008 Banking market in Poland '08