

# INSURANCE MARKET IN POLAND, 2019–2021 CEE INSURANCE SERIES

Sample slides from the report



by Inteliace Research

December 2019

Version: 2019/12

## Table of contents (1/3)

#### Slide 1: Executive summary

#### 1. Macroeconomic overview

- Slide 2: Poland General overview
- Slide 3: Poland in Europe: Number of households vs. wealth, 2018
- Slide 4: Key macroeconomic indicators, 2014-2019F
- Slide 5: Foreign trade statistics, C/A, FDI, 2014-2019F
- Slide 6: Unemployment and salaries/wages, 2014-2019F
- Slide 7: Disposable income in households and income distribution, 2014-2019F; Income distribution 2018
- Slide 8: Consumer confidence index evolution, Dec. 2013 Nov. 2019
- Slide 9: Warsaw Stock Exchange Turnover, Market cap. and indexes, 2013-2018
- Slide 10: Banking assets evolution, 2014-2019F

#### 2. Insurance market

- Slide 11: Insurance Markets in CEE Size vs. growth matrix, 2017-2019
- Slide 12: Insurance premiums per capita & premiums/GDP penetration CEE comparison, 2018
- Slide 13: Insurance gross premiums Local insurers (life/non-life, in EUR), 2015-2019F
- Slide 14: Insurance gross premiums Local insurers (life/non-life, in PLN), 2015-2019F
- Slide 15: Top 12 insurance groups in Poland by total premium written, 1H 2019
- Slide 16: Insurance market concentration and Herfindahl-Hirschman Index (life/non-life), 2017 vs. 1H 2019
- Slide 17: Current and upcoming Insurance M&A transactions in Poland, 2019
- Slide 18: Own funds for life and non-life insurers, 2015-1H 2019, SCR coverage ratios, 2016-2018
- Slide 19: Number of insurance agents by type and number of sales reps (OFWCA), 2016-2018
- Slide 20: Insurance Regulatory institutions, 2019
- Slide 21: Private health Insurance Opportunity for insurers; Premium written, 2016-2019E

## Table of contents (2/3)

#### 3. Non-life insurance

- Slide 22: Non-life insurance markets in CEE Size vs. growth matrix, 2016-2018
- Slide 23: Non-life premiums per capita & premiums/GDP penetration CEE comparison, 2018
- Slide 24: Non-life insurance gross and net premium evolution, 2015-2019F
- Slide 25: Top 10 non-life insurance players in Poland, 1H 2019
- Slide 26: Market shares of top non-life players evolution, 2016-1H 2019
- Slide 27: Non-life premium by client segment and insurance class (car insurance vs. other), 1H 2019
- Slide 28: Non-life premium by risk class, 2017-1H 2019
- Slide 29: Sales channels of non-life insurance, 2017-2018
- Slide 30: Non-life insurers results, technical and P&L accounts (waterfall chart), 2018
- Slide 31: Non-life insurance Profitability tree, 2015-1H 2019
- Slide 32: Non-life insurance Claims and expense ratio evolution, 2015-1H 2019
- Slide 33: Non-life insurance Combined ratio and its elements, 2015-1H 2019
- Slide 34: Non-life insurance Acquisition costs evolution, 2017-1H2019, acquisition cost ratios for top non-life insurers, 2018
- Slide 35: Network multi-agents: Unilink, Consultia, CUK, Conditor, LGK etc.
- Slide 36: Current legislative initiatives affecting insurance business in Poland, 2017/2019
- Slide 37: Car insurance Premium and no. policies evolution, MTPL, Casco, 2015-1H 2019
- Slide 38: Car insurance Top players in MTPL and in Casco, 2017-1H 2019
- Slide 39: Car insurance Combined ratio and its elements, MTPL and in Casco, 2017-1H 2019
- Slide 40: Car insurance Average premium per policy for Casco and TPL, 1Q2014-2Q2019

#### 4. Life insurance

- Slide 41: Life insurance markets in CEE Size vs. growth matrix, 2016-2018
- Slide 42: Life premiums per capita & premiums/GDP penetration CEE comparison, 2018
- Slide 43: Life insurance gross and net premiums evolution, 2015-2019E
- Slide 44: Top 10 life insurance players in Poland, 1H 2019
- Slide 45: Market shares of top life players evolution, 2016-1H 2019
- Slide 46: Life premium by insurance class and segment, 1H 2019
- Slide 47: Life premium by risk class evolution, 2017-1H 2019

## Table of contents (3/3)

Slide 48: Life insurance technical reserves evolution and structure, 2016-1H 2019

Slide 49: Sales channels of life insurance, 2017-2018

Slide 50: Life insurers results, Technical and P&L accounts (waterfall chart), 2018

Slide 51: Life insurance - profitability tree, 2015-1H 2019

Slide 52: Life insurance - acquisition costs evolution, 2017-1H 2019, acquisition cost ratios for top life insurers, 2018

#### 5. Bancassurance

Slide 53: Bancassurance: Premium written by bank channel (life/non-life), 2016-2018, data by KNF vs. data by PIU

Slide 54: Bancassurance: Product/class split in bank channel (life/non-life), 3Q 2019

Slide 55: Bancassurance: Sales of investment type life products other than unit-linked, 2015-3Q 2019 Slide 56: Bancassurance: Comparison websites and online sales sites of banks – overview, 3Q 2019

#### 6. Top players' profiles

Slide 57: Non-life insurance: PZU TU, 2017-1H 2019

Slide 58: Non-life insurance: Ergo Hestia STU, 2017-1H 2019 Slide 59: Non-life insurance: Warta TUIR, 2017-1H 2019

Slide 60: Life Insurance: PZU Życie, 2017-1H 2019 Slide 61: Life Insurance: Aviva TUnŻ, 2017-1H 2019

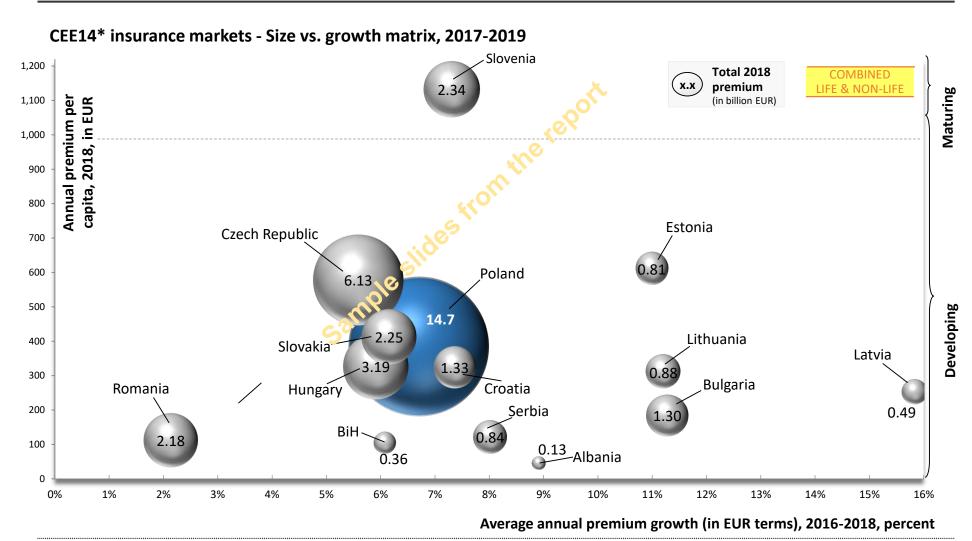
Slide 62: Life Insurance: Nationale-Nederlanden TUnZ, 2017-1H 2019

#### 7. Forecast

Slide 63: Non-life insurance premiums forecast, 2019-2021 Slide 64: Life Insurance premiums forecast, 2019-2021

Slide 65: Notes on Methodology

## Poland has the largest insurance market in CEE14\*. Nevertheless, there is still an upside potential considering current premium per capita

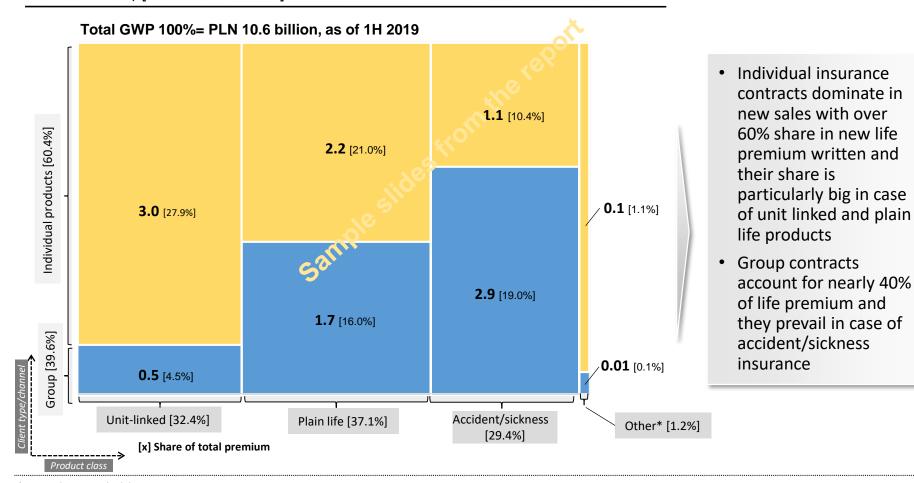


<sup>\*</sup>Major 14 CEE countries. Russia, Ukraine, Belarus and North Macedonia not included Source: National supervision authorities, IMF, Inteliace Research

## Individual life contracts and unit-linked products dominate in the life premium

## Premium written in life insurance business by insurance class and segment, 1H 2019 in PLN billion, [share of total in%]





<sup>\*</sup> e.g. Endowment, disability etc. Source: KNF. Inteliace Research

## Non-life insurance player profiles: Warta



NON-LIFE INSURANCE

#### **Key facts**

- Company name: TUIR WARTA S.A.
- HQ: ul. Chmielna 85/87, 00-805 Warszawa
- CEO: Mr. Jarosław Parkot
- Major shareholders: 75.7% Talanx International AG, 24.3% Meiji Yasuda
- Key Subsidiaries: Life Insurance

#### Overview

- Warta has been historically among the largest insurers in Poland and it had a particular focus on the non-life business (car, travel, corporate).
- Since 2016, Warta has been able to reverse the trend of falling market share thanks to amended strategy, in particular with regards to products and sales

#### History

- 1993: State-owned Warta privatized
- 1995: IPO on the Warsaw Stock Exchange
- 2000-2006: KBC becomes shareholder of Warta and increases its stake to 100%
- 2005: First joint branch Warta/Kredyt Bank
- 2012 Talanx acquires Warta from KBC
- 2012 Warta merges with HDI Asekuracja
- 2013/2014 Integration of sales systems life/non-life and full product offer revision
- 2015 Mobile claims app launched
- 2016 DataWalk anti-fraud system launched
- 2017 New sales system introduced
- 2018 Consolidation of sales network; Sales stimulation and loyalty schemes; Implementation of eAgent system
- 2019 Launch of automated claim processing systems with use of bots and AI supported systems

#### Products

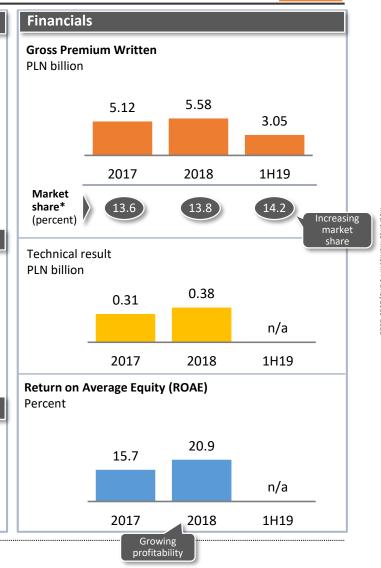
- Warta offers in total >120 products in retail and corporate segments with a dual brand strategy under Warta and HDI
- Car insurance (MTPL+Casco) prevails in non-life business with ca. 69% share of total GWP
- Within car insurance, Warta has the market-leading claims handling and enjoys the lowest ratio of customer complaints vs. GWP\*\*. Compan, applies advanced 600+ parameters models for the purpose of product pricing
- In retail segment, other popular classes include property insurance (Dom) and cravel insurance
- In corporate segment, War a holds strong position in fleets, leasing, and inductial insurance

#### Channels

- Own distribution network of >2k exclusive agents and >1k dealers
- Cooperation with 2k multi-agents and 6k sales reps
- Paragraphips with over 10 big banks and with financial nermediaries, e.g. Expander
- Sales channels consolidation in progress with the goal of cross-selling non-life and life products

#### Customers

- Over 4 million clients (non-life) and >1 million (life)
- Mass-market retail clients served mostly with car and property insurance
- Commercial clients (manufacturing industry) and entrepreneurs served with property and other business risks insurance



7

<sup>\*</sup>Non-life insurance share by gross premium written

<sup>\*\*</sup> Based on reports published by Rzecznik Finansowy (2018/2019) Source: Company. Press. Inteliace Research

## Notes on methodology

#### **FX** rates:

- For the purpose of conversion from local currency (PLN) into EUR for most values presented in this report, including premium written, annual results, etc., average exchange rates have been used
- Exchange rates used in the report:

EUR / PLN	2010	2011	2012	2013	2014	2015	2016	2017	2018
Average	3.99	4.12	4.19	4.20	4.19	4.18	4.36	4.26	4.26
End of period	3.96	4.42	4.09	4.15	4.26	4.26	4.42	4.17	4.30

#### **Estimates and Forecasts:**

- In some cases, recent or verified data was not available. Therefore, necessary short-term estimates have been calculated to fill the gaps. Short-term estimates are indicated with "E" while forecasts are marked with "F"
- When preparing forecasts/estimates, we have built models using latest observed trends, available forecasts of main economic indicators, seasonal changes observed in the past and other specific factors considered important.

#### **Multiple sources:**

• In some cases, multiple sources of similar data exist. In this situation we always try to select the most appropriate one in our view. The source is indicated in the footer area of each slide. Nevertheless, in specific cases, before interpreting the data, it is recommended to get a good understanding on the methodology of data collection.

## About the report and its authors

#### **About this report**

This report has been prepared using Inteliace Research proprietary research and publicly available sources, including: financial reports, press publications, industry magazines, directories, financial databases and expert opinions.

Views presented in this report reflect solely the independent and unbiased opinion of Inteliace Research and authors.

All due care has been taken in the production of this report. However, Inteliace Research does not accept any responsibility or liability for any omissions or inaccuracies of the information contained in this publication.

This report is copyrighted. Any distribution, storage, replication and usage is restricted to Inteliace Research clients only. In case of any doubt please contact us at: info @ inteliace.com

#### **About Inteliace Research**

Inteliace Research is an independent and privately owned research firm based in the heart of Eastern Europe in Warsaw / Poland.

Our company specializes in value-added research services and tailored business intelligence solutions.

Through our customized research services we help our clients to better understand their customers, competitors and overall market dynamics.

The lead researcher and founder of Inteliace Research is Marcin Mazurek.

Our contact details:

**Inteliace Research** 

Foksal 17B / 31, 00-372 Warszawa, Poland

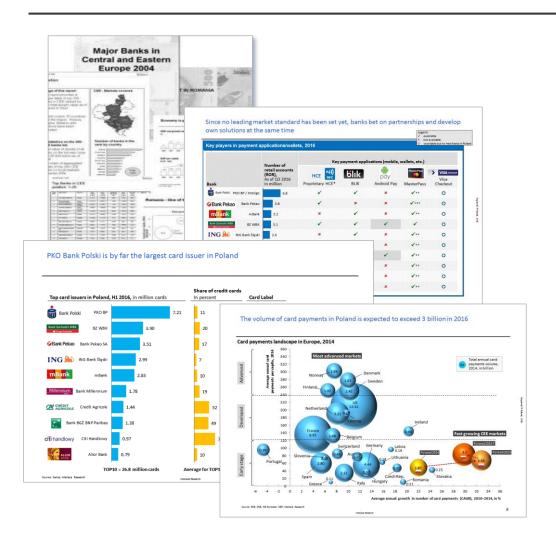
Tel. +48 22 408 66 20, Tel. +48 502 512 178

Fax. +48 22 349 21 40

mail: info @ inteliace.com

www: http://www.inteliace.com/en/publications.html

## Recent publications by Inteliace Research



#### **Recent Reports:**

#### 2019

- February Mortgage Lending in Poland '19
- May Bank outlets database '19
- May Top banks in CEE'19
- October Payments in Poland '19
- November Investment Funds and Asset Mgmt. '19

and many other ...